
BUILDING YOUR INSTRUCTOR TOOLBOX

Dionne Newton

PATH Intl. Advanced Instructor, CTRI, Mentor, and CHA-IRD

2024 Region 7 Conference



WHAT MAKES AN INSTRUCTOR GREAT?

Knowledgeable/Learner

- Good communicator
- Organized/Goal oriented
- Adaptable/Flexible
- Professional, but fun
- Patient
- Compassionate/Empathetic

WHY CONTINUE LEARNING AND IMPROVING YOUR KNOWLEDGE AND SKILLS?



BEST PRACTICE

Teaching strategies, safety, medical advances, equine training and management

AVOID BURNOUT

Instructors and students need fresh ideas to keep motivated

INCREASE REVENUE

Add variety and value to your services

STUDENT PROGRESS

Better strategies to meet their needs leads to increased progress

EQUINE WELFARE

Top notch management keeps our equine partners better able to do their job

HOW DO I ADD TOOLS TO MY TOOLBOX??



IN-PERSON,

HANDS-ON

LEARNING



NSTRUCTOR NAME:		DATE:	
	Student 1	Student 2	Student 3
rse			
sk.			
rse Lead			
ach/Sidewalker			
ewalker 2			

video Your

TEACHING





GOAL SETTING S SPECIFIC MEASURABLE A ATTAINABLE RELEVANT T TIME-BOUND

PERSONAL GOALS AND PRIORITIES

READ, WATCH & LISTEN WORK TOWARDS ADDITIONAL OR HIGHER CERTIFICATIONS





HANDS – ON LEARNING

PERSONAL COACHING

CLINICS

WORKSHOPS

CONFERENCES

UNIVERSITY CLASSES





READ, WATCH & LISTEN LISTEN READ WATCH Not Just a Pony Ride Read anything you can get There are tons of your hands on! videos/webinars available Hoof Falls and Footfalls online for almost any • Instructor training **Disability Podcasts** topic! YouTube and • Disability education **Riding Podcasts** specific websites, • Equine training/management including PATH Intl., offer Equine Management many options. Podcasts • Riding Theory Coaching/Teaching Podcast

• Human and equine anatomy

Great for visual learners!

VIDEO AND EVALUATE YOUR LESSONS

Self-Evaluation



Teaching Review

Use this section as a guide while you are watching the video of your teaching. Tip: Wait 2-3 days before watching a video replay of your lesson.

Did you teach to your objective? If not, why?

Was the FOCUS of your lesson an equestrian skill or something else (pattern, game, etc.)?

Was there skill progression seen in your student(s)? Where/When/How?

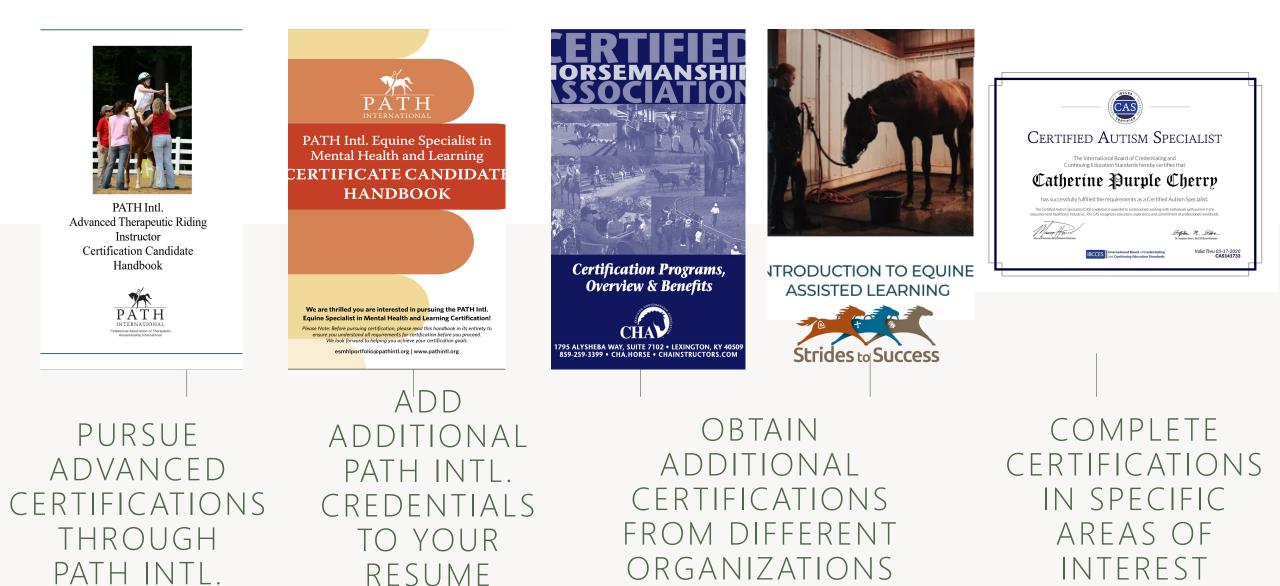
3 Strengths Demonstrated in this Lesson					
	Strength	Why is it important?			
1.					
2.					
3.					
	2 Areas for Improvement				
	Area for Improvement	How will I solve this?			
1.					
2.					

Peer/Mentor Evaluation



* From The Barnhand – Hoof Falls and Footfalls

WORK TOWARDS HIGHER OR ADDITIONAL CERTIFICATIONS



SET PERSONAL GOALS AND PRIORITIES

Goals that are not written down are just wishes

www.Liketosharepages.com


PRIORITY MATRIX GOALS PLANNER RTANT - NOT URGENT PORTANT - NOT URCEN S.M.A.R.T - GOAL SETTING What is the goal? Why is it important to me? SPECIFIC. What do you want to achie T. Why do you want to achieve this goa WE BASED. What is the time-frame for you to achieve this goal?



Hoof Falls and Footfalls



EDUCATIONAL RESOURCES



EAS SPECIFIC ONLINE RESOURCES



ONLINE LESSON RESOURCES



THANK YOU!



Dionne Newton <u>abilitycenteredhorsemanship@gmail.com</u> (913) 660-5107