

About Me

- Nearly 40 years of English riding in 3-day, Dressage, & Hunter/Jumper • In 2006 I opened up my own H/J Training stables and
- Sales barn. + In the Fall of 2006 I was injured from a horse falling
- on me- TBI, broken neck and 7 other broken bones. Attended a workshop at Crystal Peaks Youth Ranch in 2007 that taught the in's & out's of running a nonprofit
- for Equine Therapeutic activities. • Over the past 17 years I've worked and consulted for
- several therapeutic adaptive horsemanship programs throughout California. throughout Cattornia. Memberships: • PATH int. member • Professional member of the United States Equestrian Federation & United States Hunter Jumper Association



Kimiko Kobayashi

WHAT YOU'LL LEARN

• Understand how YOU teach .

- Apply what you have learned to communicate better to your rider or assistants (side-walkers).
- Analyze/Evaluate your riders progress and use their achievements or lack thereof as a benchmark for improvement on your teaching techniques.
- Create/Develop more effective teaching methods that can be adapted to therapeutic adaptive horsemanship.





UNDERSTAND HOW YOU TEACH .

- YOUR teaching style is a culmination of all the instructors and mentors you have encountered and learned from.
- You will realize at some point that your teaching methods stem from what you understand, and what methods you believe are effective.

APPLY WHAT YOU HAVE LEARNED TO COMMUNICATE BETTER TO YOUR RIDER OR ASSISTANTS (SIDE-WALKERS).



Application of what we have learned this weekend.

- Functional Tasks
- Applied Behavior Analysis
- Visual aids



• Engage others to foster collaboration, set goals, and find solutions




Analyze/Evaluate your riders progress and use their achievements or lack thereof as a benchmark for improvement on your teaching techniques. Evaluate: Aids Horses Environment Tack








Develop your own **Teaching Style**

- Developing an effective teaching style requires time, effort, a willingness to experiment with different teaching strategies and an examination of what is effective in your teaching. • Don't necessarily try to mimic favorite teachers from
- the past. Consider your strengths.
- Develop techniques that you are comfortable with that maximize rider outcomes.



















"Celebrate every win, no matter how small!"

5 Benefits of Continuing Education for Career Advancement 1. Continuing Your Education Will Make You More Money*

 Continuing Your Education Will Make You More Connections
Continuing Your Education Will Get You More Opportunities

4. Continuing Your Education Will Make You More Confident

5. Continuing Your Education Will Make You More Creative

Continuing Ed.

- Equestrian Coachhttp://www.equestriancoach.co
- Hooffalls and Footfallshttps://hooffallsandfootfalls.co m
- Teaching aids for EAS-





